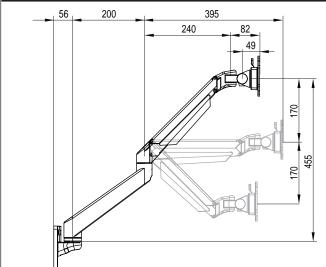
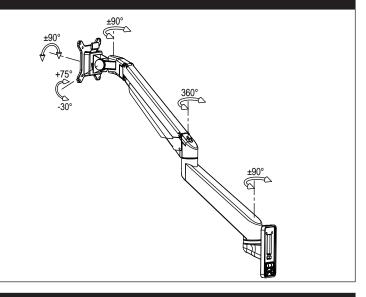
LCD Monitor Arm / Installation Manual

Product name: Articulating Monitor Arm Mount - Reach SKU:660REACH

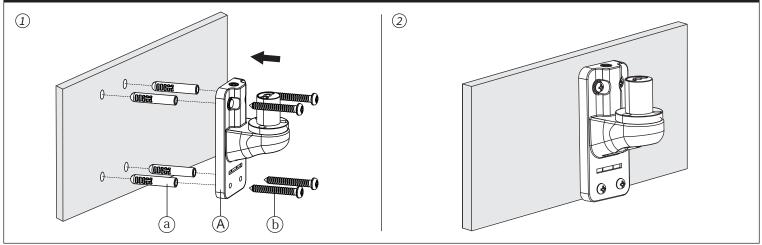
Product Specification											
Sketch		kg					0 0 0 0		NW	Gw	
Item	Monitor size	Weight range (kg)	Lift(mm)	Tilt	Swivel	Pivot	VESA	Packing size (mm)	N.W(kg)	G.W(kg)	Hole layout (mm)
Specifica -tion	≼ 30"	2-10	- 340	+75°~ -30°	±90°	±90°	75*75	Inner: 475*195*140	Inner: 2.6	Inner: 3.1	
		8-20					100*100	Outside: 490*210*440 Inner/Outside: 3/1	Outside: 7.8	Outside: 9.8	28.6x104

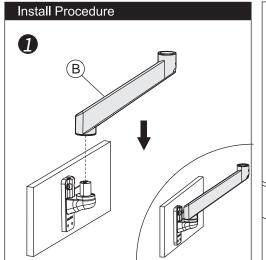
Product Size

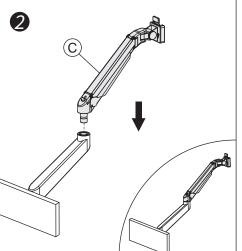


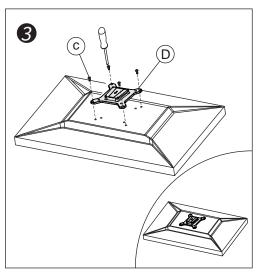


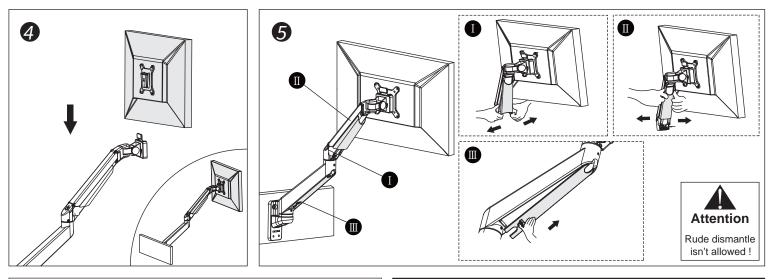
Installation of Wall-fixed Base

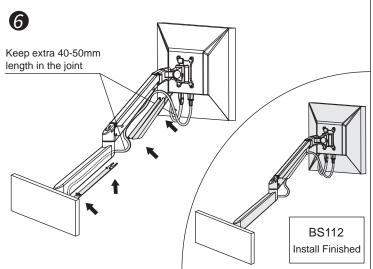








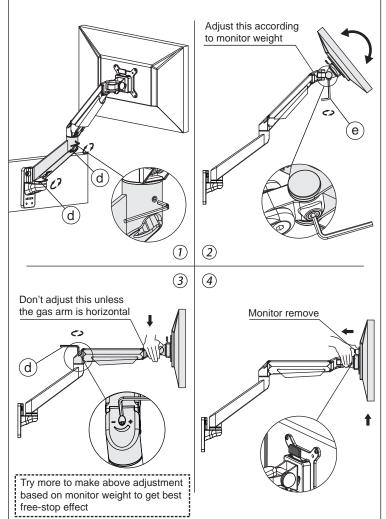




Module List							
No.	Sketch	Specs	Quantity				
A			1				
В			1				
с	R. S.		1				
D			1				

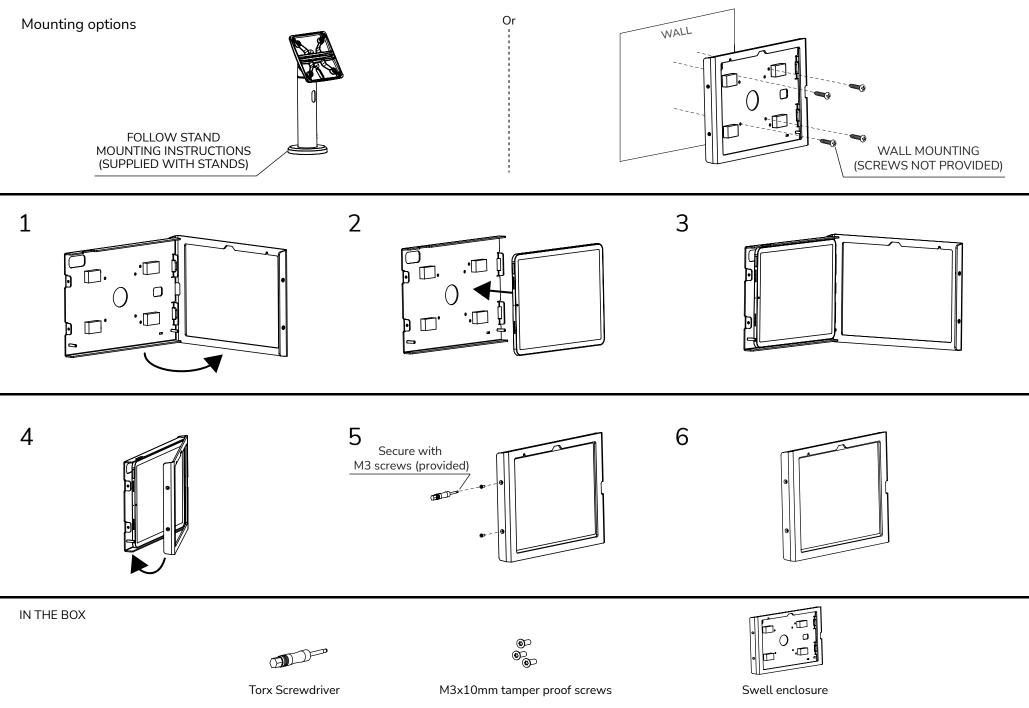
Part List						
No.	Sketch	Specs	Quantity			
а	(LUCH)	Ø10x40	4			
b		M6x40	4			
с	Q,	M4x12	4			
d		M4	1			
e		M6	1			

Adjust Procedure



COMPULICKS

🗲 compulecks



www.compulocks.com | online@maclocks.com | +1 800-948-0344