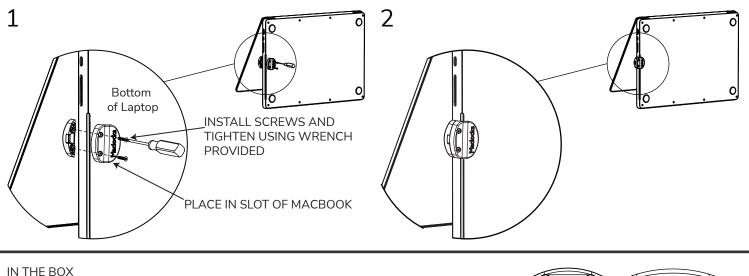
#### MacBook Pro (14-inch, 2021) Ledge Adapter SCOMPUICCKS

**Assembly Instructions** 

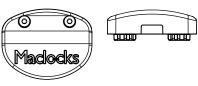




Torx driver T-7



Attachment Screws (Only two screws are required)



Ledge two parts

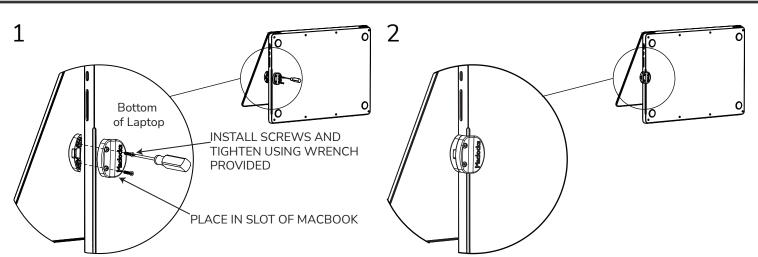
www.compulocks.com | online@maclocks.com | +1 800-948-0344

©Compulocks Brands Inc. All Rights Reserved.

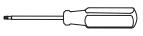
#### Sheet 1 of 1

# MacBook Pro (14-inch, 2021) Ledge Adapter COMPUICCKS

**Assembly Instructions** 



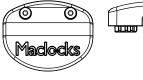
IN THE BOX



Torx driver T-7



**Attachment Screws** (Only two screws are required)

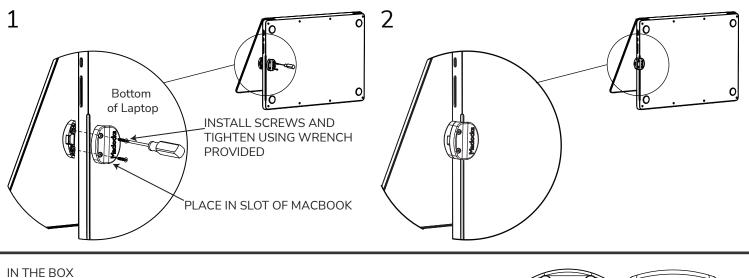


Ledge two parts

# MacBook Pro (16-inch, 2021) Ledge Adapter COMPUICCKS

**Assembly Instructions** 





Torx driver T-7

Attachment Screws (Only two screws are required) **Madock**:

Ledge two parts

©Compulocks Brands Inc. All Rights Reserved.

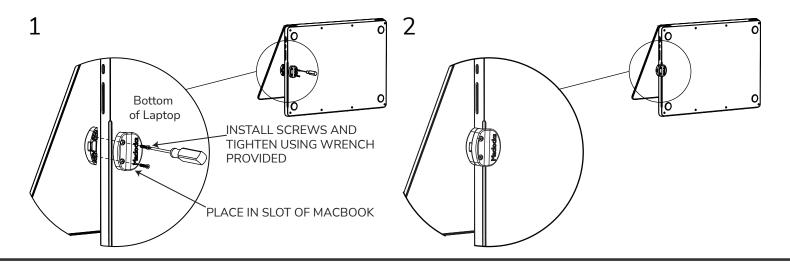
www.compulocks.com | online@maclocks.com | +1 800-948-0344

Sheet 1 of 1

# MacBook Pro (16-inch, 2021) Ledge Adapter COMPUICCKS

**Assembly Instructions** 



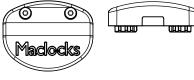




IN THE BOX



**Attachment Screws** (Only two screws are required)



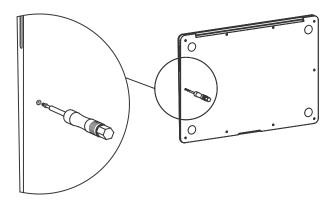
Ledge two parts

#### MacBook Air (13-inch, 2021) Ledge Adapter COMPUICCKS

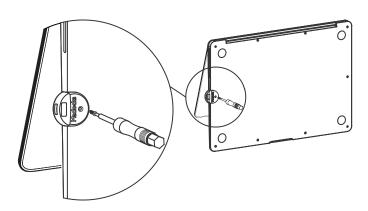
Assembly Instructions



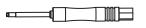
1 REMOVE SCREW ON THE RIGHT SIDE OF THE LAPTOP USING SCREWDRIVER PROVIDED



INSTALL LEDGE WHILE THE LAPTOP'S LID IS OPEN 2 WITH THE SCREW PROVIDED



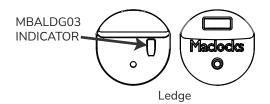
IN THE BOX



Screwdriver

**Attachment Screws** (Only one screw is required)

2



©Compulocks Brands Inc. All Rights Reserved.

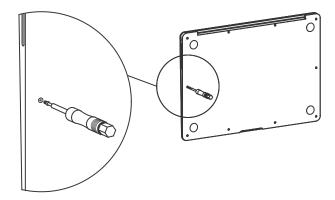
www.compulocks.com | online@maclocks.com | +1 800-948-0344

Sheet 1 of 1

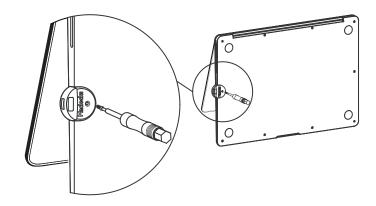
# MacBook Air (13-inch, 2021) Ledge Adapter COMPUICCKS

**Assembly Instructions** 

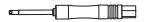
REMOVE SCREW ON THE RIGHT SIDE OF THE 1 LAPTOP USING SCREWDRIVER PROVIDED



INSTALL LEDGE WHILE THE LAPTOP'S LID IS OPEN WITH THE SCREW PROVIDED



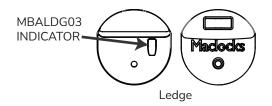
IN THE BOX



Screwdriver



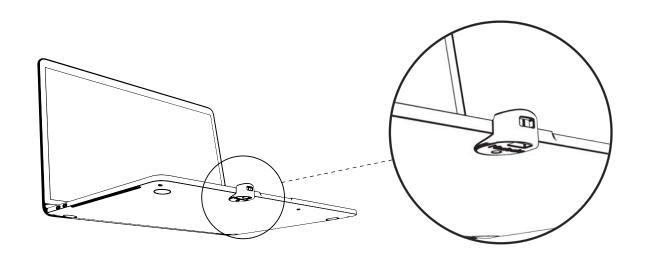
**Attachment Screws** (Only one screw is required)



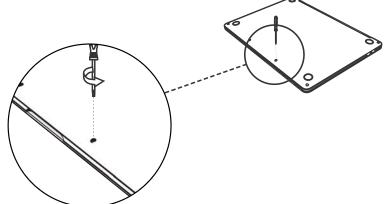
©Compulocks Brands Inc. All Rights Reserved.

#### Universal Ledge Security Lock Adapter SKU: UNVMBPRLDG01

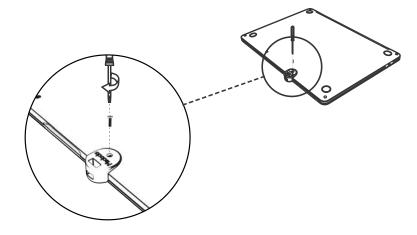




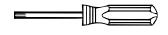
1 REMOVE ONE OF THE TWO FRONTAL SCREWS



ALIGN THE "LEDGE" WITH THE SCREW HOLE AND FASTEN WITH SUPPLIED SCREW



IN THE BOX







Screwdriver

Fastening Screws

"Ledge" Lock Slot Adapter